# **Get Ready NSW** Fostering All-hazards Resilience in Local Communities



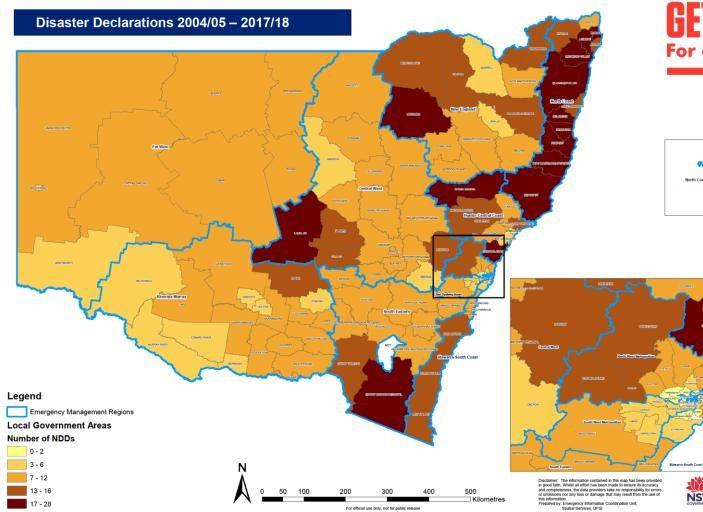


# **Get Ready NSW**



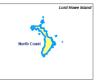
### Overview

- All-hazards community preparedness
- Complementing hazard-specific programs
- Building capacity and capability
- Localised
- Community-led
- Local channels business, local councils and community service organisations





GET READY For disasters



STREET, SOLD

Sydney Inset

**Tailored** all-hazards preparedness tools and messages delivered locally by trusted sources via familiar channels are effective in raising individuals' awareness of disaster risk and increasing their preparedness actions.

## **Partnerships**



# **Tools and Resources**



Building capacity & capability in key sectors

- Working with partners
- Tools tailored for each sector
- Using the language of each sector
- Appropriate formats
- Relevant delivery mechanisms



**Get Ready Individuals** 

**Get Ready Councils** 



Get Ready Community Service Organisations

**Get Ready Business** 

## Get Ready Business Engagement Toolkit

### GET READY For disasters

### Talking points

- Presentation
- **Flyer**
- Social media
- Posters
- Booklet



|   |    |                       | You think it wil<br>never happen  |   |
|---|----|-----------------------|---|---|
| CONTENTS                                      |    | - 15                  | ) to your business,<br>until it does.   |   |
|   |    | 10                    |   | N STALL   |
| Introduction<br>The five-step plan            | 04 | 10001                 | Are you ready?  | the second  |
| The five-step plan<br>Step 1: Know your risks | 06 | and the second second | C.  | And a state of the second s |
| Step 2: Plan now for what you will do         | 10 | Sales and             | A CONTRACTOR OF |   |
| Step 3: Get your business ready               | 12 | STREET, N.            | CONTRACTOR DATA AND   |   |
| Step 4: Be aware                              | -  | 100                   |   |   |
| Step 5: Look out for each other               | -  | NIN                   |   | Berrine B   |
|   | 1  | Y                     |   |   |
|   |    | A                     |   | - Deardly   |
|   |    |                       | A DECK  | Approx. We block on lost stank  |

#### **GET READY IN 5 SIMPLE STEPS**



#### 1. Know your risk

Think about the area you live in and the types of disasters that could affect you.



#### 2. Plan now for what you will do

Sit down and talk with your family and plan for what you will do if a disaster affects your area.



#### 3. Get your home ready

Prepare your home by doing general home maintenance and checking your insurance.



#### 4. Be aware

Find out how to prepare and what to do if there is a disaster in your area.



#### 5. Look out for each other

Share information with your family, friends, neighbours and those who may need assistance.

### **GET READY** For disasters

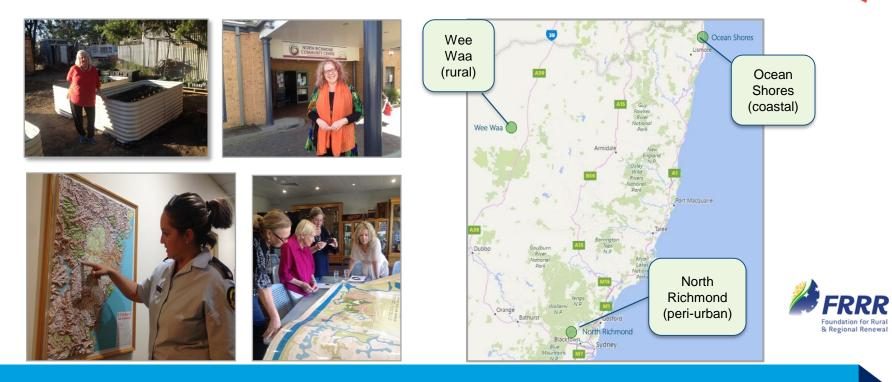
### Maitland





## Research Pilot Community-led preparedness





# **Research Pilot**

## Action Research

- Adapt to context and uncertainties
- Connected to what is happening
- Able to respond to changing circumstances
- Builds capacity for volunteers, communities & emergency services
- Track, monitor and evaluate data
- Useful & usable for communities now



## Where to from here? Building the Program





## **More Information**



Sarah Anderson NSW Office of Emergency Management T: (02) 9212 9204 E: sarah.anderson@justice.nsw.gov.au

emergency.nsw.gov.au/getready